

ISLAND BLUFF



- Architect: Mitch Ginn
- Four bedrooms and four full bathrooms
- Primary bedroom and guest bedroom on main level
- Spacious kitchen-dining-living area with vaulted ceilings offering lake views
- Upscale appliance package
- Handsomely crafted stone fireplace
- Lake-level living includes two bedrooms, rec room, wet bar, and covered terrace
- Thoughtfully designed with lake-prep storage room
- 2,558 sq. ft. of conditioned space

PRICE: Pricing will depend on final features and lot selection.



Street Side Elevation





DOUBLE ROCK



- Architect: Mitch Ginn
- Four bedrooms and four full bathrooms
- Primary bedroom and guest bedroom on main level with access to covered patio
- Handsomely crafted stone fireplace with vaulted ceilings
- Spacious kitchen-dining-living area with wonderful lake views
- Upscale appliance package
- Wonderful lake-level living with two bedrooms, family room, wet bar, and covered patio
- Expansive covered wrap-around porch
- Thoughtfully designed with lake-prep storage room
- 2,928 sq. ft. of conditioned space

PRICE: Pricing will depend on final features and lot selection.



Street Side Elevation



DOUBLE ROCK 1,371 Heated Sq. Ft.



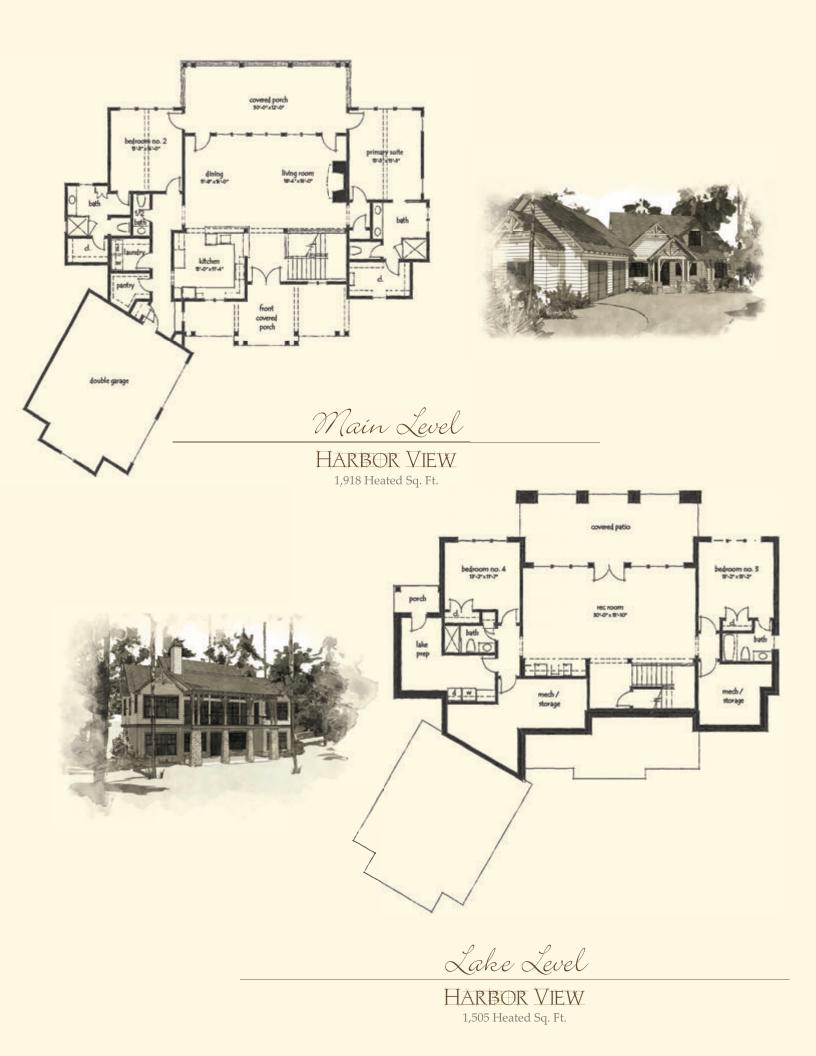
HARBOR VIEW



- Architect: Mitch Ginn
- Four bedrooms and four and one-half bathrooms
- Primary suite and guest suite on main level
- Open living-dining area providing lake views
- Upscale appliance package
- Handsomely crafted stone fireplace
- Lake level offers two guest suites, rec room, wet bar, and covered patio
- Thoughtfully designed with lake-prep storage room
- 3,423 sq. ft. of conditioned space

Street Side Elevation

PRICE: Pricing will depend on final features and lot selection.





RIVERSIDE COTTÀGE



- Architect: Mitch Ginn
- Four bedrooms and four and one-half bathrooms
- Primary suite on main level
- Open kitchen-dining-living area with vaulted ceilings and sliding doors to covered deck
- Upscale appliance package
- Handsomely crafted stone fireplace
- Lake level offers three guest suites, rec room, and wet bar and opens to the covered patio
- Thoughtfully designed with lake-prep storage room
- Attached two-car garage
- 2,934 sq. ft. of conditioned space

PRICE: Pricing will depend on final features and lot selection.



Street Side Elevation



RIVERSIDE COTTÀGE 1,370 Heated Sq. Ft.



THE BROOKE ANN

Lakeside Elevation

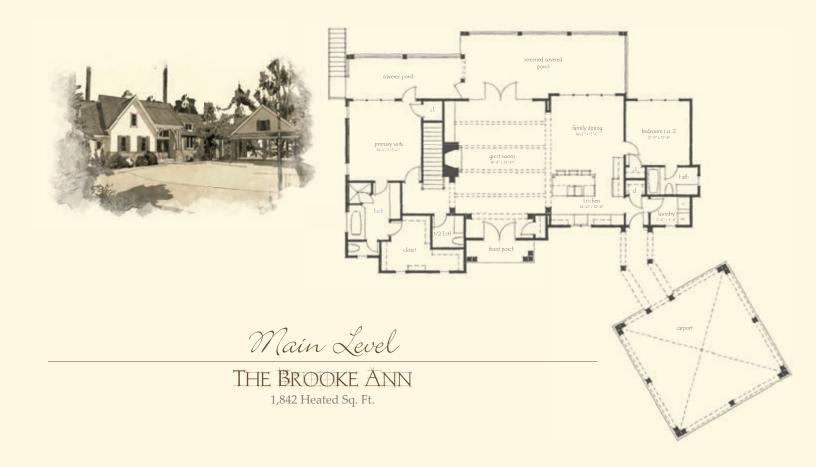
Designer: Chuck Frusterio

- Four bedrooms, optional fifth bedroom/game room and four and one-half bathrooms
- Great room with vaulted ceiling featuring a natural stone fireplace
- Upscale appliance package
- Primary suite and guest suite on main level
- Second great room on lake level with built-in bar
- Generous lake-prep and toy storage room with potential for golf cart storage
- Expansive covered deck
- Detached two-car garage
- 3,434 sq. ft. of conditioned space

PRICE: Pricing will depend on final features and lot selection.



Street Side Elevation





Lake Level

THE BROOKE ÅNN 1,592 Heated Sq. Ft.



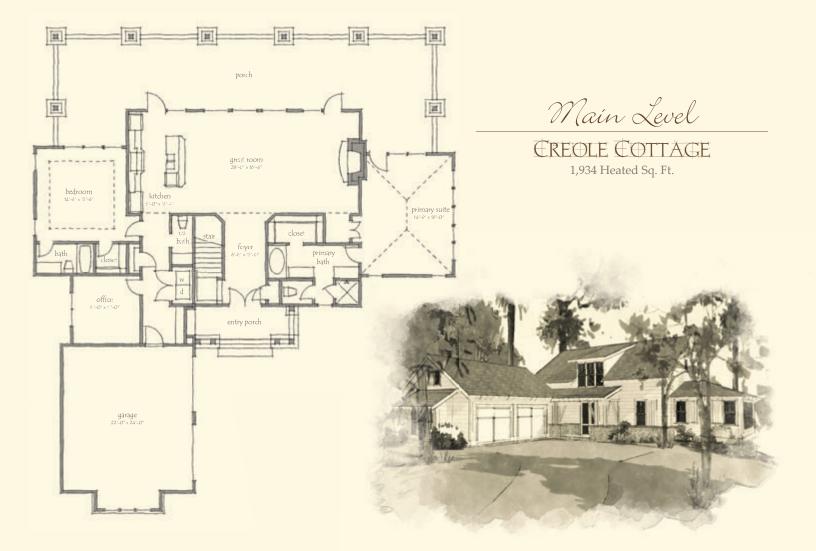
CREDLE COTTÀGE

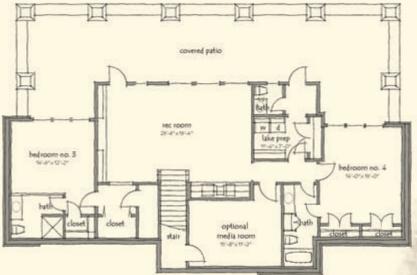


- Architect: Mitch Ginn
- Four bedrooms, four full bathrooms and two half bathrooms
- Primary suite and guest suite on main level
- Open kitchen-dining-living area providing wonderful lake views
- Handsomely crafted stone fireplace and vaulted ceiling with wood beams
- Upscale appliance package
- Great covered porch off living area and primary suite
- Two-car garage
- Additional features include office and mudroom
- Laundry on both levels
- Wonderful lake-level living with two bedrooms, family room, optional media room, and covered terrace
- Thoughtfully designed with lake-prep storage room and inside lake-level storage
- 3,354 sq. ft. of conditioned space



PRICE: Pricing will depend on final features and lot selection.





Lake Level

EREDLE EOTTÀGE 1,420 Heated Sq. Ft., Optional media room: 203 sq. ft.,





LAKEVIEW LODGE



• Architect: Mitch Ginn

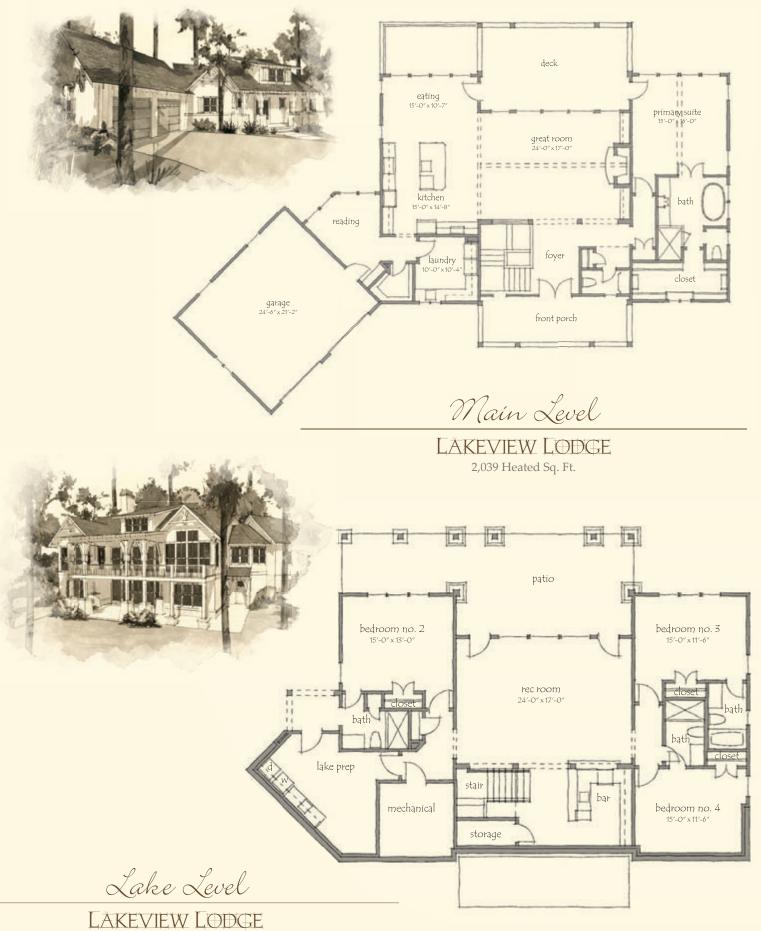
- Four bedrooms and four and one-half bathrooms
- Primary suite on main level
- Open kitchen-dining-living area providing wonderful lake views
- Additional features include office and oversized laundry
- Handsomely crafted stone fireplace with vaulted ceilings
- Upscale appliance package
- Great covered porch off living area and primary suite
- Wonderful lake-level living with three bedrooms, family room, bar and covered terrace
- Two-car garage linked to mudroom
- Thoughtfully designed with lake-prep storage room and inside lake-level storage
- **3**,962 sq. ft. of conditioned space

PRICE: Pricing will depend on final features and lot selection.



Lakeside Elevation

Street Side Elevation



1,923 Heated Sq. Ft.



Double Main

- Primary suite and guest suite on main level
- Open kitchen-dining-living area providing wonderful lake views
- Upscale appliance package
- Guest powder room off living area
- Laundry on both levels
- Handsomely crafted stone fireplace with vaulted ceilings
- Detached two-car garage
- 3,541 3,678 sq. ft. of conditioned space

PRICE: Pricing will depend on final features and lot selection.

LAKE LEVEL OPTION À:

- Wonderful lake-level living with two bedrooms, two and one-half bathrooms, family room and covered terrace
- Access to covered porch from both guest suites
- Thoughtfully designed with lake-prep storage room and inside lake-level storage

LAKE LEVEL OPTION B:

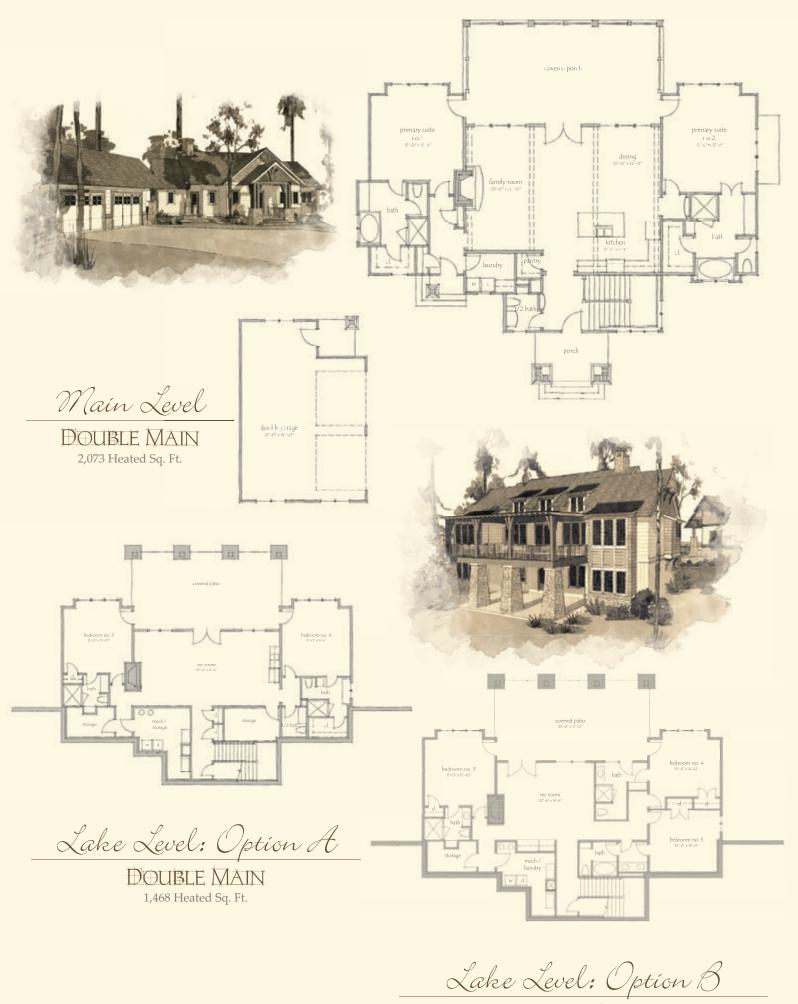
- Wonderful lake-level living with three bedrooms, three bathrooms, family room and covered terrace
- Access to covered porch from two guest suites
- Thoughtfully designed with lake-prep storage room and inside lake-level storage

For additional information about Russell Lands On Lake Martin neighborhoods, call 256.215.7011 or visit www.RussellLandsOnLakeMartin.com.

Lakeside Elevation



Street Side Elevation



DOUBLE MAIN 1,605 Heated Sq. Ft.



ELEARVIEW EOTTAGE



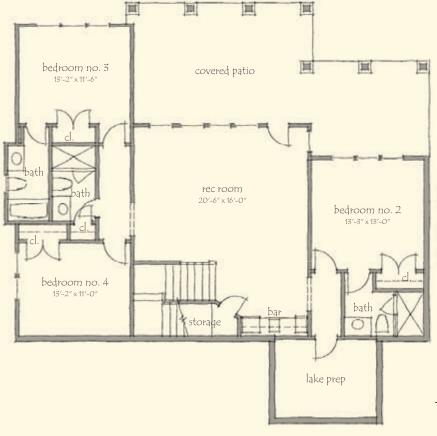
- Architect: Mitch Ginn
- Four bedrooms and four and one-half bathrooms
- Open kitchen-dining-living area providing wonderful lake views
- Handsomely crafted stone fireplace with vaulted ceilings
- Upscale appliance package
- Cooking porch off kitchen area
- Great covered porch off living area and primary suite
- Second great room on lake level with built-in bar
- Three bedrooms on lake level
- Two-car garage linked to mudroom
- Generous lake-prep and toy storage room
- 2,892 sq. ft. of conditioned space

PRICE: Pricing will depend on final features and lot selection.



Street Side Elevation







Lake Level

ELEARVIEW EOTTAGE 1,377 Heated Sq. Ft.



ELASSIE EOTTAGE

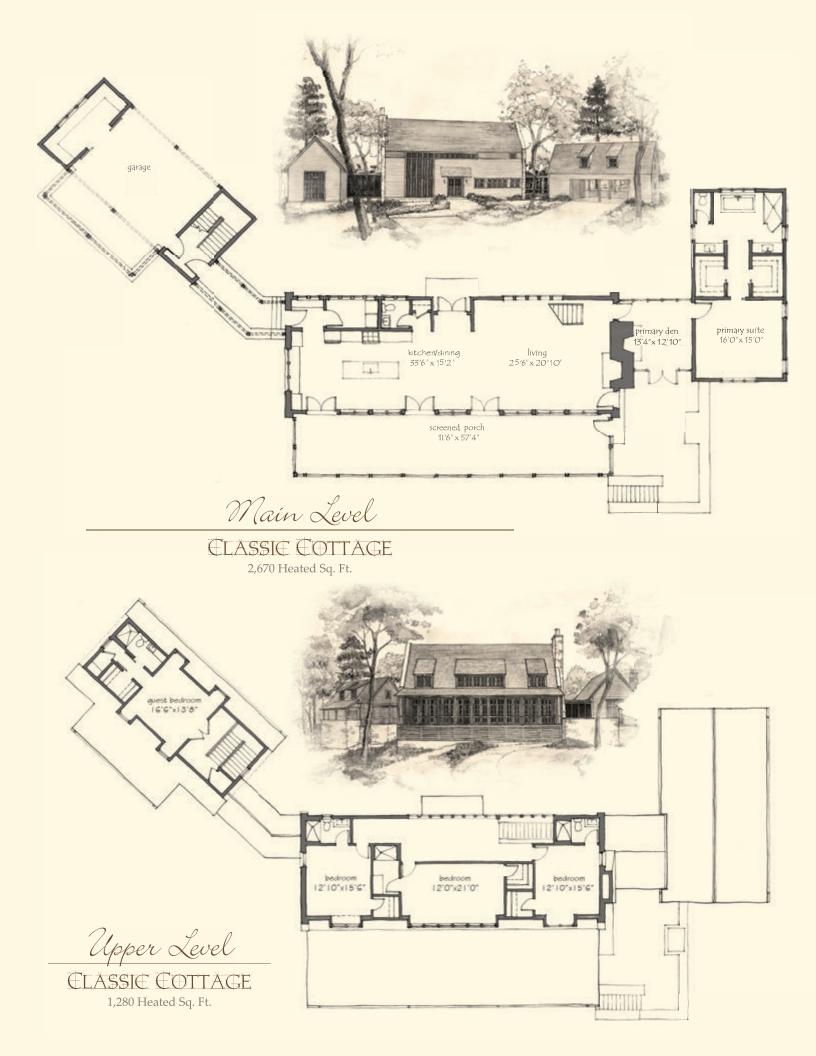


- Architect: Alex Krumdieck
- Five bedrooms and four and one-half bathrooms
- Open kitchen-dining-living area provides wonderful lake views
- Primary suite on main level includes cozy den with screened porch access
- Upstairs contains three bedrooms and two full bathrooms
- Breezeway to double garage with private guest suite above
- 3,950 sq. ft. of conditioned space
- 1,306 sq. ft. of porches and decks

PRICE: Pricing will depend on final features and lot selection.



Street Side Elevation





BREAKWATER



- Designer: David Smelcer
- Five bedrooms, four full bathrooms, and one powder room
- Generous kitchen-dining-living open floor plan with wood beams and stone fireplace
- Primary suite and guest suite on main level
- Lake level offers three bedrooms, two bathrooms, rec room, bunk room, and lake-prep room
- Generous covered patio on lake level
- Laundry on main level
- Two-car attached garage
- **3**,825 sq. ft. of conditioned space on two levels

PRICE: Pricing will depend on final features and lot selection.

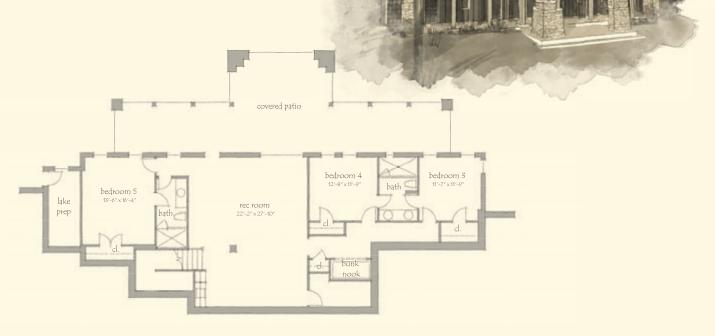


Street Side Elevation



Lake Level

BREAKWATER 1,668 Heated Sq. Ft.





FAIRWINDS

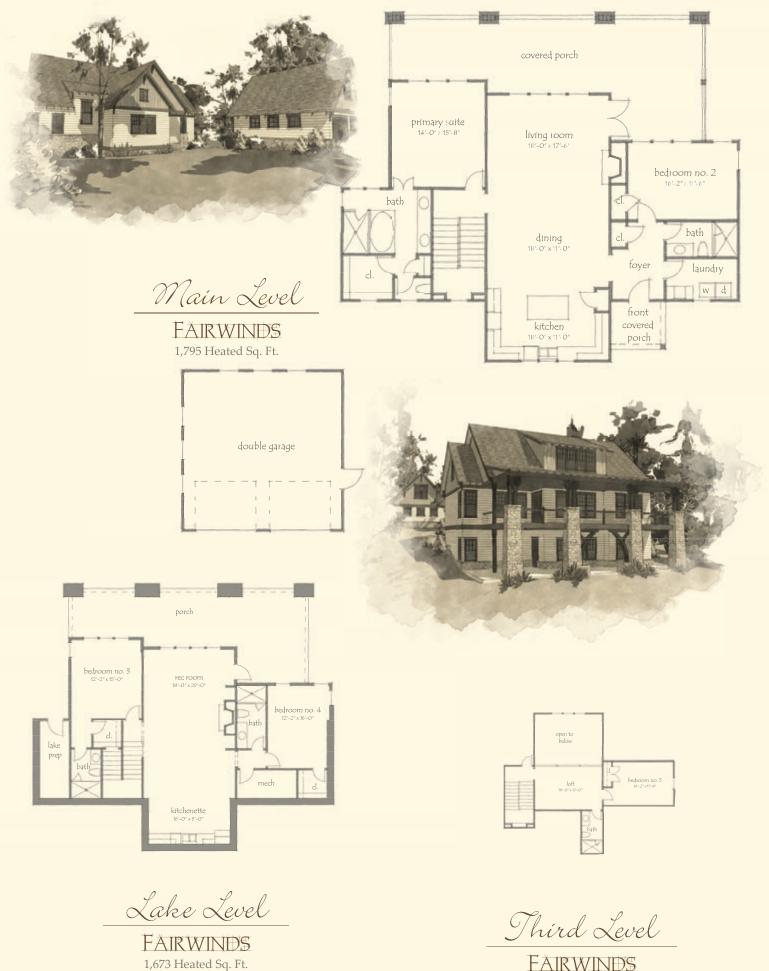


- Designer: David Smelcer
- Primary suite on main level with access to covered patio and sun porch
- Five bedrooms, five full bathrooms and two fireplaces
- Expansive open kitchen-dining-living area with fabulous lake views
- Spacious covered porch on main level
- Primary suite and guest suite on main level
- Lake level offers two more guest suites, rec room, kitchenette, and lake-prep room
- Upstairs loft area offers another guest suite with bathroom and bonus room
- Two-car detached garage
- 4,043 sq. ft. of conditioned space on three levels

PRICE: Pricing will depend on final features and lot selection.



Street Side Elevation



FAIRWINDS 575 Heated Sq. Ft.



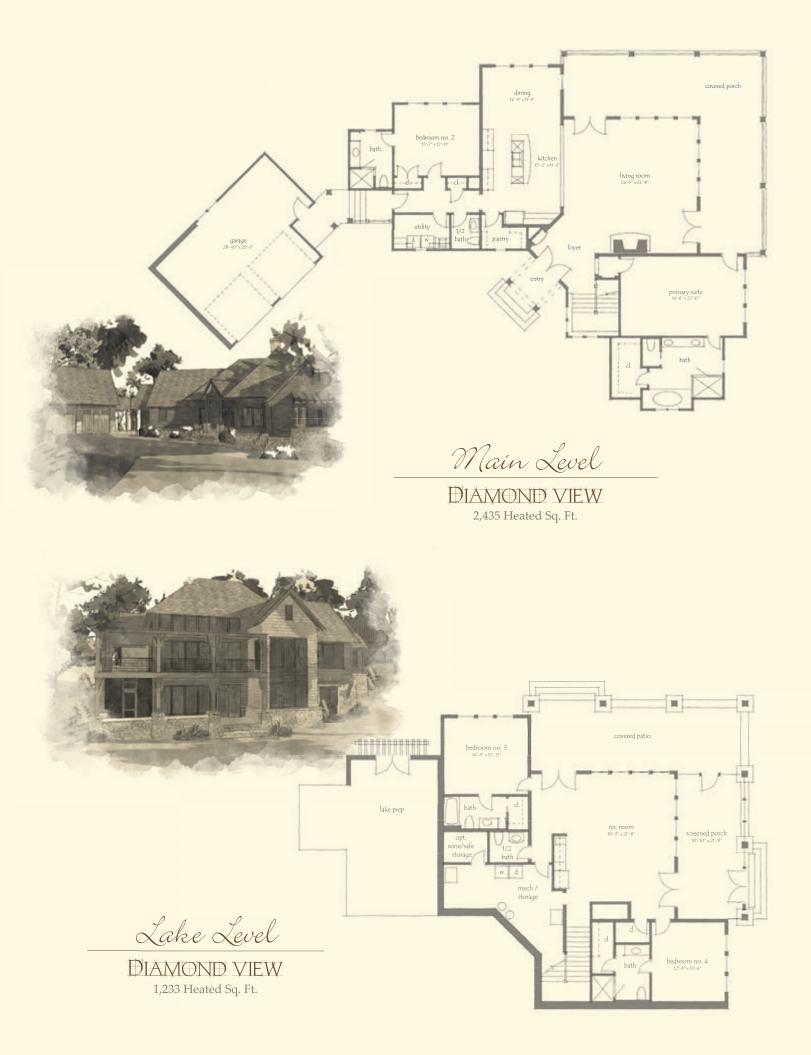
DIAMOND VIEW



- Designer: Larry Furlong
- Four bedrooms, four full bathrooms and two half bathrooms
- Large open living room with stone fireplace and spectacular views
- Kitchen overlooks living room and has dining area with water views
- Spacious primary suite on main level with access to wrap-around covered porch
- Second bedroom on main level with its own full bathroom
- Lake level offers second living room with wet bar, two bedrooms, two bathrooms and a half bath
- Generous lake-prep room, large mechanical storage with optional wine or safe room
- Detached garage with covered walkway
- 3,668 sq. ft. conditioned space on two levels

Street Side Elevation

PRICE: Pricing will depend on final features and lot selection.





CAMBRIA



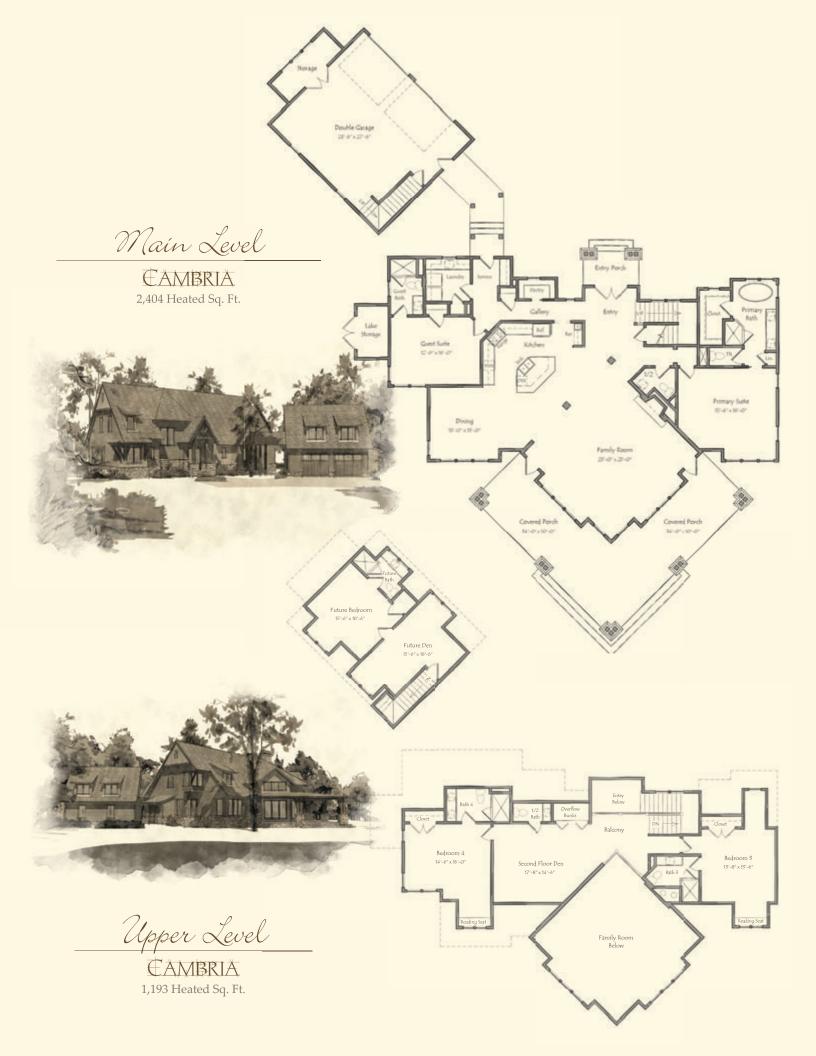
Lakeside Elevation

- Designer: Larry Furlong
- Four bedrooms, optional fifth bedroom/den and four full and two half bathrooms
- Vaulted entry and open kitchen-dining-living area providing fabulous lake views
- Primary and guest suites on main level with expansive covered porches
- Upstairs contains two guest suites and second family room with overflow bunks
- Breezeway to double garage with private future bedroom suite and den space above
- 3,597 sq. ft. conditioned space; optional garage suite: 492 sq. ft.

PRICE: Pricing will depend on final features and lot selection.



Street Side Elevation





INSPIRATION HOME



Lakeside Elevation

- Architect: Scott Torode
- Four bedrooms, optional fifth bedroom and four and one-half bathrooms
- Open kitchen-dining-living with pantry, bar, mudroom and grilling porch
- Large screened porch with stone fireplace offering beautiful lake views leading to lakeside terrace
- Primary suite with private vestibule off entry on main level
- Breezeway to double garage with optional bunkroom suite above
- Upper level offers three guest suites and second living
- 3,534 sq. ft. conditioned space; optional garage suite

PRICE: Pricing will depend on final features and lot selection.

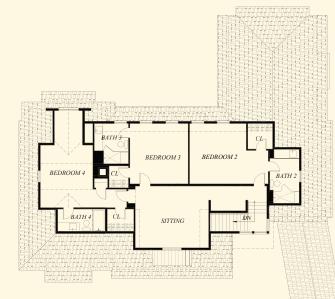


Street Side Elevation



BUNKROOM

DN DN





Upper Level

INSPIRATION HOME 1,482 Heated Sq. Ft.



LOGAN'S RUN



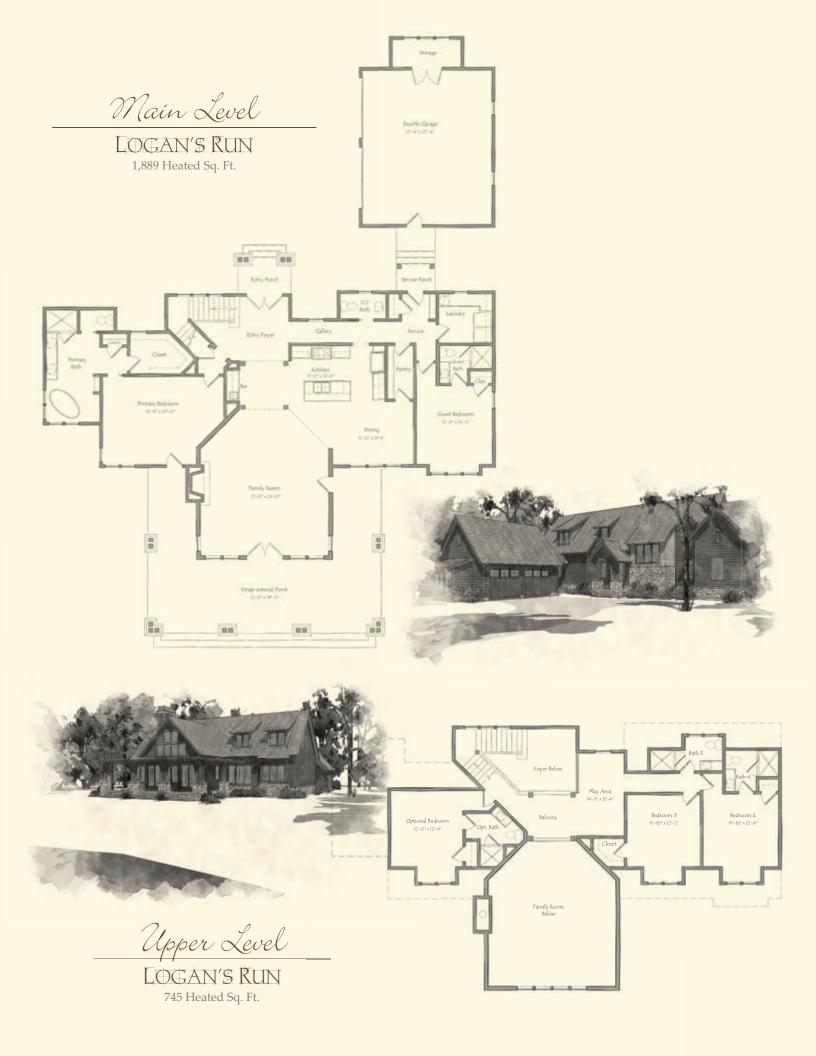
Lakeside Elevation

- Designer: Larry Furlong
- Four bedrooms, optional fifth bedroom suite and four and one-half bathrooms
- Main level includes vaulted entry and living with two-story stone fireplace and grand wrap-around porch.
- Stunning primary and guest suites on main with dining, fully equipped kitchen, pantry and bar
- Upper level offers two bedroom suites and an optional bedroom suite, balcony and play area
- Service porch connects double garage for easy access; optional garage suite: 280 sq. ft.
- 2,634 sq. ft. conditioned space

PRICE: Pricing will depend on final features and lot selection.



Street Side Elevation





SOMERSET



Lakeside Elevation

- Designer: Larry Furlong
- Four bedrooms and four full and two half bathrooms
- Open kitchen-dining-living with stone fireplace and beautiful lake views
- Large covered porch and adjoining screened porch on main level
- Lake level covered porches offer multiple spaces for entertaining family and friends
- Main level includes primary and guest suites
- Lower level offers two bedroom suites, a bunk stack area, second living and laundry, and lake prep area
- Breezeway leads to double garage and optional bedroom suite
- 3,610 sq. ft. of conditioned space; optional garage suite: 312 sq. ft.

PRICE: Pricing will depend on final features and lot selection.

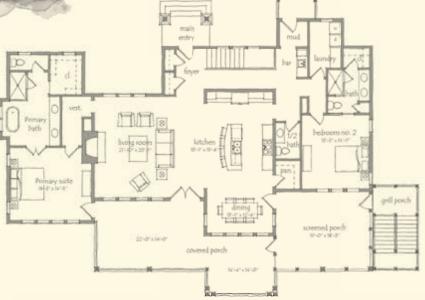
Street Side Elevation





Main Level

SOMERSET 2,292 Heated Sq. Ft.







SOMERSET 1,318 Heated Sq. Ft.



Y KNOT



Lakeside Elevation

- Designer: Bill Farshee
- Five bedroom suites and five full and two half bathrooms
- Expansive open kitchen-dining-living with built-in banquette and entertainment bar
- Massive wrap-around porches with outdoor fireplace perfect for relaxing or entertaining
- Primary and guest suites on main level
- Upper level contains two guest suites and loft that overlooks living below
- Double garage and fifth bedroom suite complete this perfect large family plan
- 3,838 sq. ft. of conditioned space; garage suite: 427 sq. ft.

PRICE: Pricing will depend on final features and lot selection.



Street Side Elevation

